

Mobility Management Applications

Cádiz, 28-10-2020 Regina Stork



Options:

- In-house developed tool
- Student Information and Inscription System that is used by more universities and for mobility
- Specific tool (e.g. Mobility Online, MoveOn, others) developed by a commercial company
- No tool available (IIA Manager, OLA..)



University of Cadiz

- Student Information System that is also used by some other universities in Andalusia, but not all have UNIVERSITAS XXI
- UXXI, inscriptions of the students in their subjects, originally module of mobility management was offered, but not developed)
- Excel, access, at the beginning
- In-house tool for mobility ORI2, now



Why we decided to work with an inhouse tool?

- We can use information we have already in UXXI
- Evertything for example e-mail, internet access is managed through apps related with UXXI
- Interaction between participants, coordinators and managers



Different APPs and Tools

How we can move information from one app to another?

- App for all students who are studying in the university, Student Office UXXI
- Mobility App of the IO: ORI2
- Interaction between Apps: Library, e-mail, internet access
- Information System of the University of Cadiz: Transparent Information Tool
- Quality Assurance System
- ECTS Catalouge, uxxi and goa
- Mobility Tool+
- Erasmus Without Paper



ORI2

Basic structure:

- Partner Universities
- IIAs, Coordinators, Faculties Areas
- Participants, Application of Participants
- Mobility of Participants
- Payment
- Documents
- Reports exporting for example to MT+
- Different rols: Administrator, office manager, coordinator, participant
- Forms for incoming in English (Translation Modul)





© Copyright Universidad de Cádiz. ORI2 v2.1




























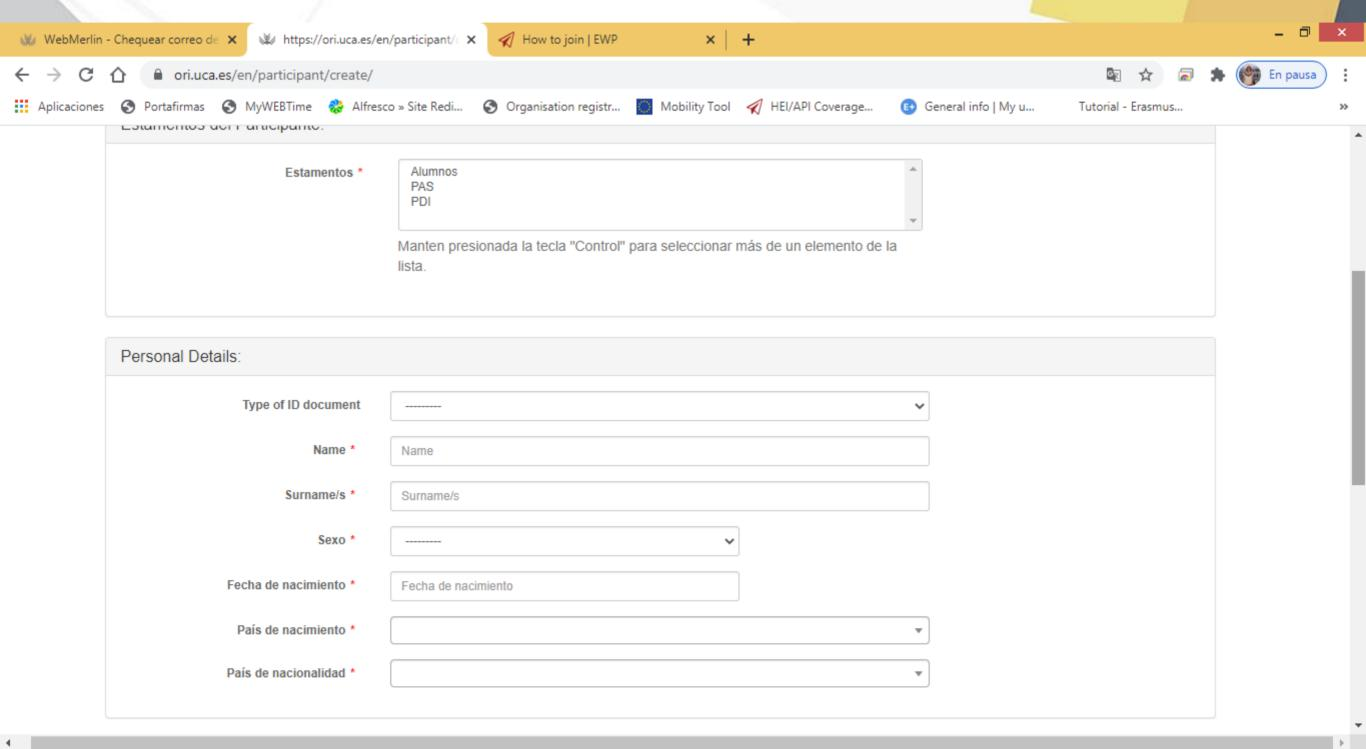








Participant
































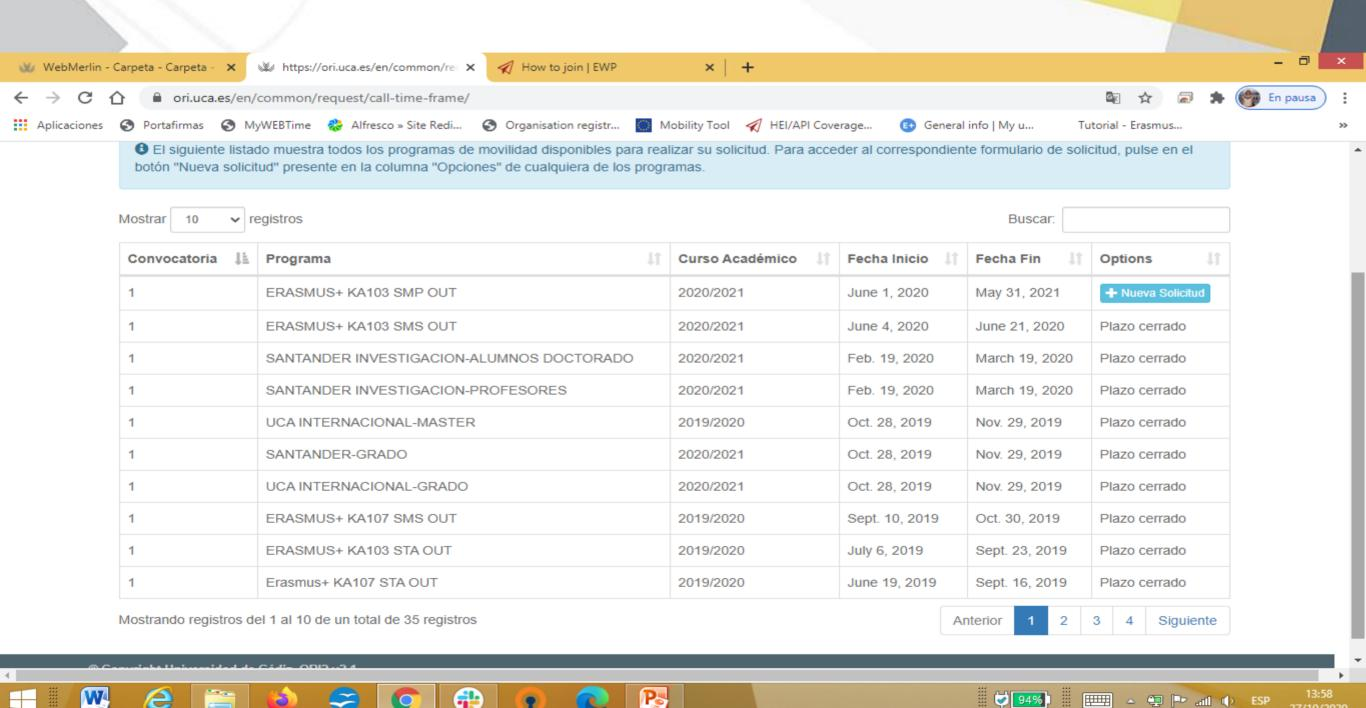


IIA

- University Information: Details of Fact Sheet, OID (Pic)
- Exchange Numbers, Months, Days
- Coordinators
- Faculties
- Areas
- Degree offered

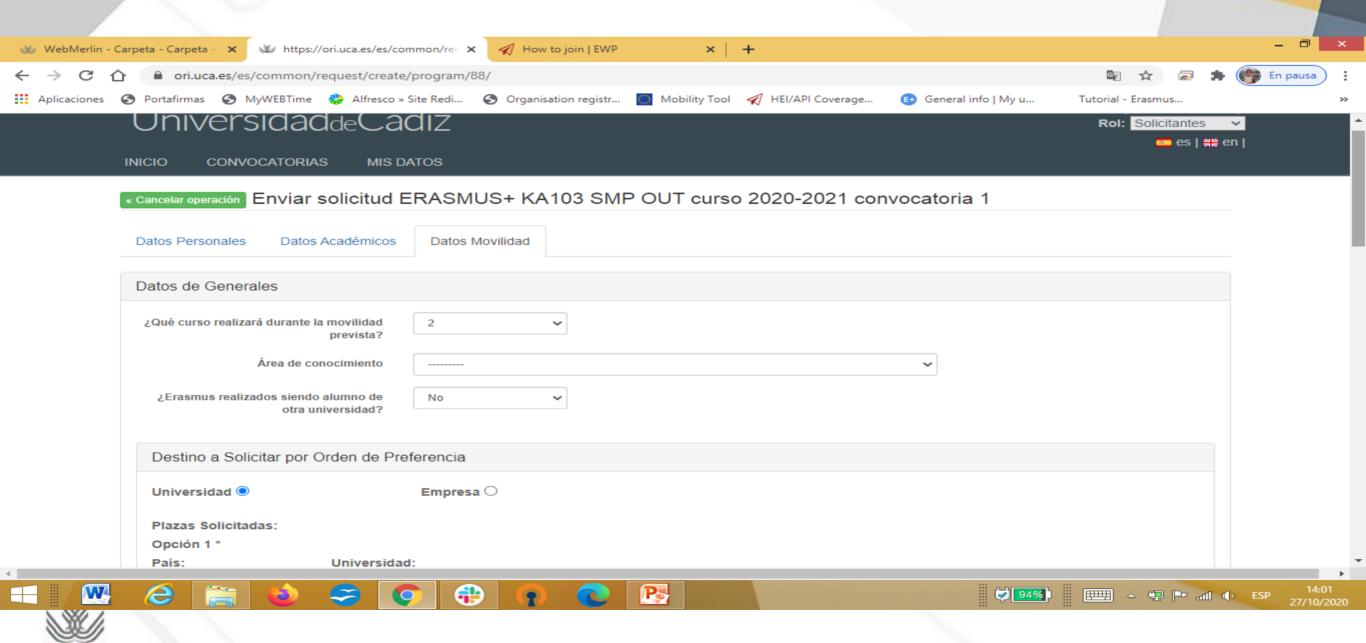


Application





Application-2



Learning agreement

Participant

- can choose subjects in ori2
- Communicate with the coordinator (new)
- Coordinator approves in the application

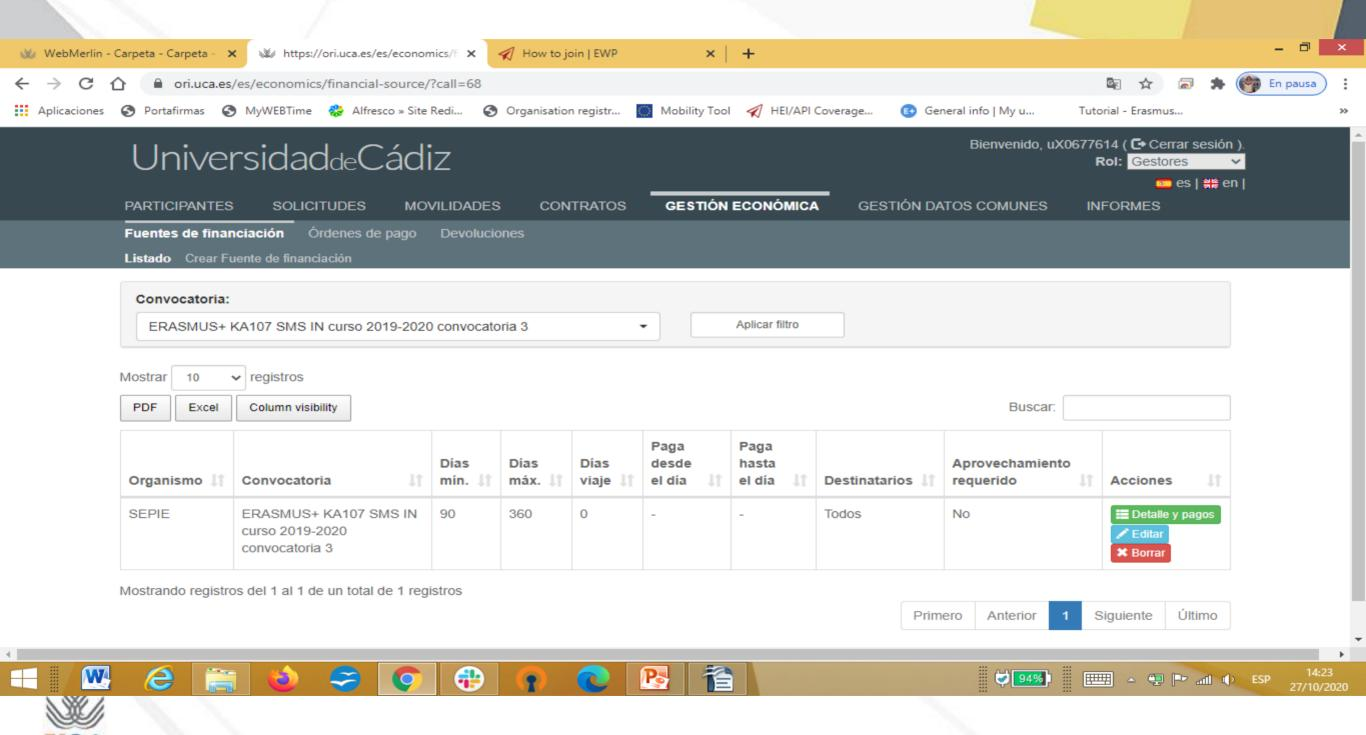


Nomination

- After the selection, we send our nomination throuh ori2 to our partners
- Now by e-mail
- In the future with EWP



Financial Management



Financial Management-3

- Introduction of conditions, payment per day, the same calculator as the MT+
- Introduction of grant agreement form



Financial Management -2

- Participant can introduce dates of the mobiliby,
- Documents
- Download grant agreement sign it, upload
- Upload of certificate of attendance



Next steps

ERASMUS WITHOUT PAPER

- IIAs with Progamme Partners (ka103)
- Nomination
- Transcript of Records (ori2 and uxxi)
- ESC: Erasmus Student Card

